Holy Family School 1900 St. Clair Ave. Granite City, IL 62040 618-877-5500 Holyfamilyhawks.net

Dear Parents,

In keeping with Holy Family School's Wellness Program, we are sending a helpful tool to motivate children into healthy activity and eating habits. First implemented in the 2006-2007 School Year, a copy of the updated program is available on line at the school website www.holyfamilyhawks.net.

Your input is welcome and may be submitted to the school office.

The purpose of this policy is to ensure a total school environment that promotes and supports student health and wellness, helps to reduce childhood obesity and meets the requirements of the Child Nutrition and WIC Reauthorization Act and the Illinois School Code, including, without limitation, goals for nutrition education, physical activity and other school-based activities designed to promote student wellness; nutrition guidelines for all foods available during the school day; a plan for measuring implementation including designating one or more persons charged with operational responsibility; and involving parents, students, school food service providers, the school board, school administrators, and the public in developing this policy.

Sincerely,

Michelle Reed, Food Service Manager

D INFORMATION FOR ADULTS

With a variety of sights and smells, grocery shopping can be an exciting activity for kids. It can also be a little stressful for adults trying to buy groceries while keeping children entertained. MyPlate Grocery Store Bingo is a fun and educational activity that will focus the attention of your little ones while also allowing you to get your shopping done. That's what we like to call a "MyPlate, MyWin!"

AGES: 5 & UP

While most appropriate for elementary schoolaged children, this activity can be modified for other ages.

- For older children, consider giving them their own shopping list so they can help you shop.
- For younger children, ask them to find foods of various colors and shapes.

INSTRUCTIONS:

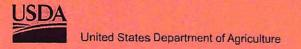
- Print off the bingo cards for kids accompanying you on a grocery shopping trip.
- · Give them a pen or pencil and let them circle foods they see in the store while you shop.
- Explain that we need foods from all five food groups.
- Explain that fresh, frozen, and canned varieties all count.

TIPS:

 You can use this bingo card multiple times. In addition to the traditional style of bingo where you try to get five across, five vertical, or five diagonal, kids can also play picture frame where they try to find all of the foods on the perimeter of the card or black out where they try to find every food on the card.

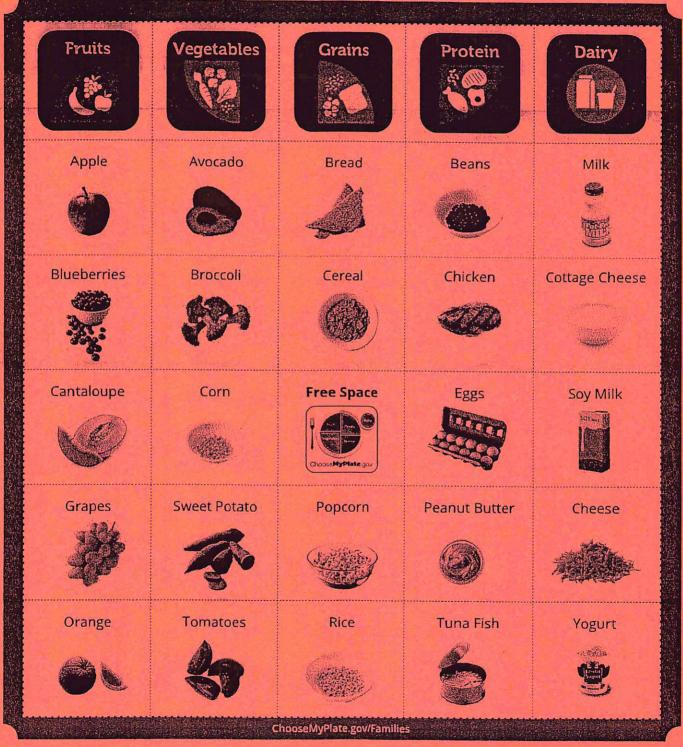


- If you have more than one child with you, kids can either compete against one another whoever finds five in a row first wins-or work together as a team. This can be especially helpful if you have an older child that can help a younger child.
- · Consider offering a prize for completing the bingo sheet. For example, take a family trip to the park or go for a bike ride together.



MYPLATE GROCERY STORE BINGO

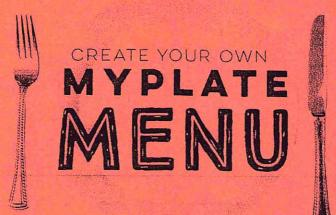
Circle foods you see in the grocery store. If you find 5 in a row, yell MyPlate Bingo!



August 2016 USDA is an equal opportunity provider and employer.







LIST YOUR MENU ITEMS USING THE TIPS BELOW:

TIPS FOR YOUR MENU:

- Try to include all five of the MyPlate food groups: Fruits, Vegetables, Grains, Protein Foods, and Dairy.
- Make half your plate fruits and vegetables.
- Include low-fat or fat-free milk or yogurt.
- Make half your grains whole grains.
- Limit sodium, saturated fat, and added sugars.

FLIP OVER TO DRAW YOUR MENU! ~

DRAW YOUR MENU!

